



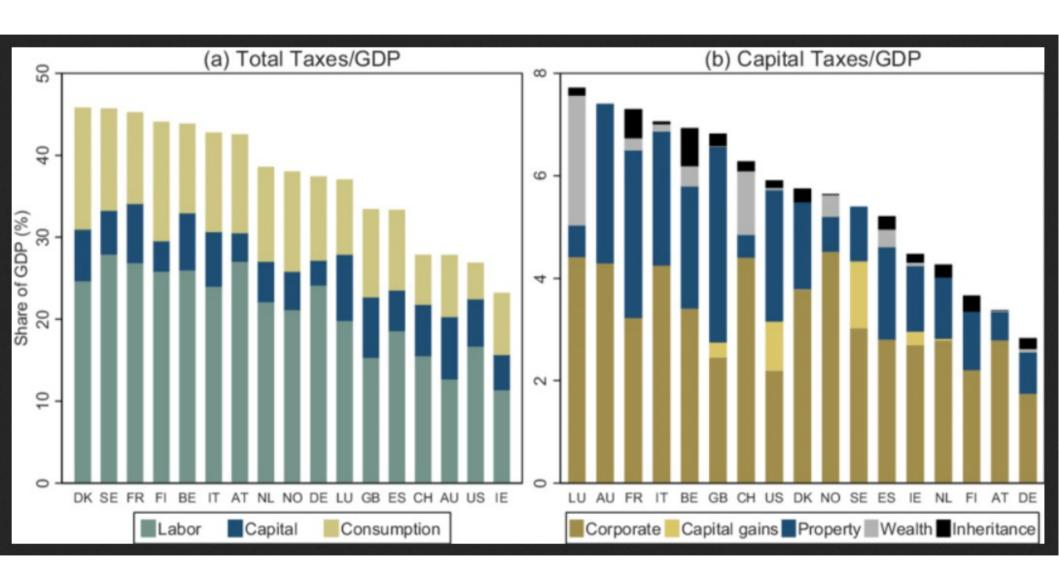
Taxes and Duties

an Overview with some

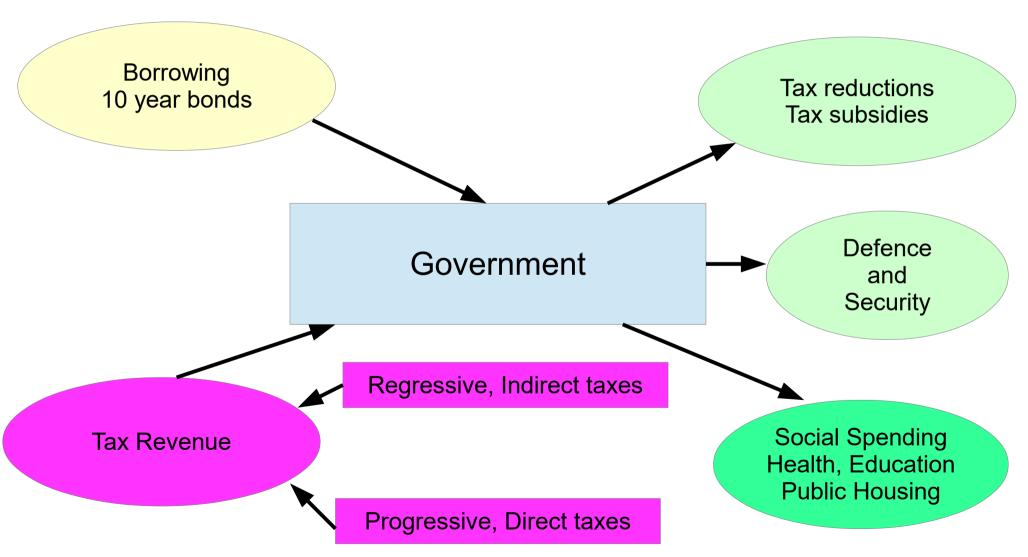
European Comparisons

Dr David Rees 2025

Tax Burden (% tax revenue to GDP)



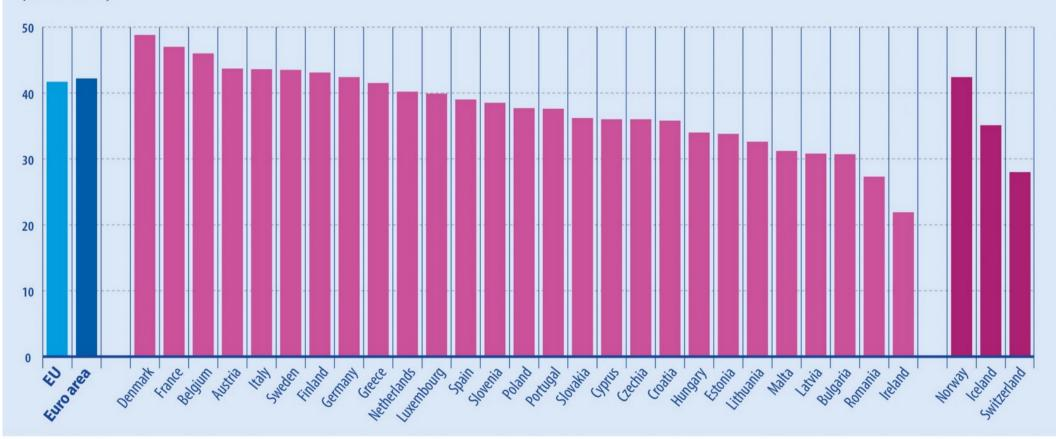
Fiscal Policy. Basic Analysis



Where does the money come from and where does it go?

Revenue from taxes and social contributions, 2021

(% of GDP)



Income Tax

Each tranche is taxed differently in France. (A)

In some countries when you change a bracket, you pay the new % on the total of the income. (B)

- (A). See the example here. For 30,000€ income, the tax is 2,593.71€
- (B). It would be 30,000 x 30% = 9,000.

There are income tax exemptions (investment in energy saving etc.)

Income Tax in France video.

TRANCHES POUR 1 PART DE QUOTIENT FAMILIAL*

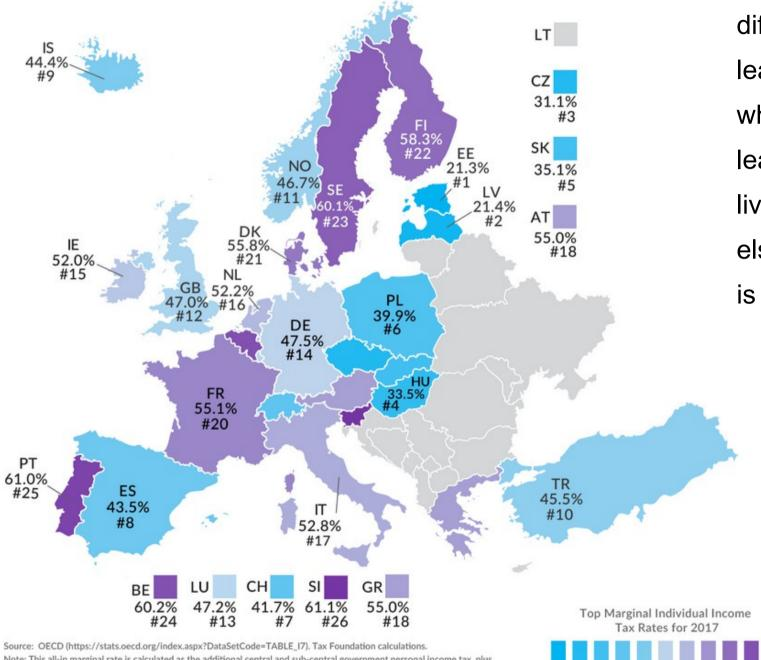
Revenu annuel net imposable —————				
Tranche 1	Tranche 2	Tranche 3	Tranche 4	Tranche 5
Jusqu'à 10 777 €	De 10 778 € à 27 478 €	De 27 479 € à 78 570 €	De 78 571 € à 168 994 €	Plus de 168 994 €
0%	11 %	30 %	41 %	45 %

EXEMPLE DE CALCUL POUR 1 PART DE QUOTIENT FAMILIAL*



Top Individual Income Tax Rates in Europe

Top Marginal Individual Income Tax Rates for 2017



Note: This all-in marginal rate is calculated as the additional central and sub-central government personal income tax, plus employee social security contribution, resulting from a unit increase in gross wage earnings at the earnings threshold where the top statutory personal income tax rate first applies. It takes account of the effects of tax credits, the deductibility of sub-central taxes in central government taxes, etc.

TAX FOUNDATION

Income tax differences can lead to Tax Drift, when people might leave a country to live somewhere else where the tax is lower.

@TaxFoundation

Higher

Lower

Corporate Income Tax Rates in Europe

Combined Statutory Corporate Income Tax Rates in European OECD Countries, 2020

Corporation Tax

Remember. There can be a big difference between the 'official' rate and the 'real' rate. For example, in France, in 2025, Total Energies should have paid 122m€ but only really paid 19m€

Source

LT 15.0% #25 #17 CZ 19.0% #21 EE SK 20.0% #17_{LV} 21.0% #16 20.0% AT #17 DK 25.0% 22.0% IE 12.5% #11 NL 25.0% PL 19.0% DE 29.9% HU 9.0% FR 32.0% PT 31.5% **ES** 25.0% 22.0% IT 27.8% GR 25.0% 24.9% 19.0% 24.0% Combined Statutory Corporate Income Tax Rates #10 in European OECD Countries, 2020 Higher Lower

Source: OECD, "Tax Database: Table II.1. Statutory corporate income tax rate."

TAX FOUNDATION @TaxFoundation

Tax Avoidance and Tax Evasion

Tax Avoidance (optimisation fiscale) is legal but can be considered immoral. It is used by rich people (mostly in the top 2% of wealth) and rich companies who pay banks and intermediaries to find legal ways of paying less tax (mostly income tax, corporation tax, wealth tax and inheritance tax).

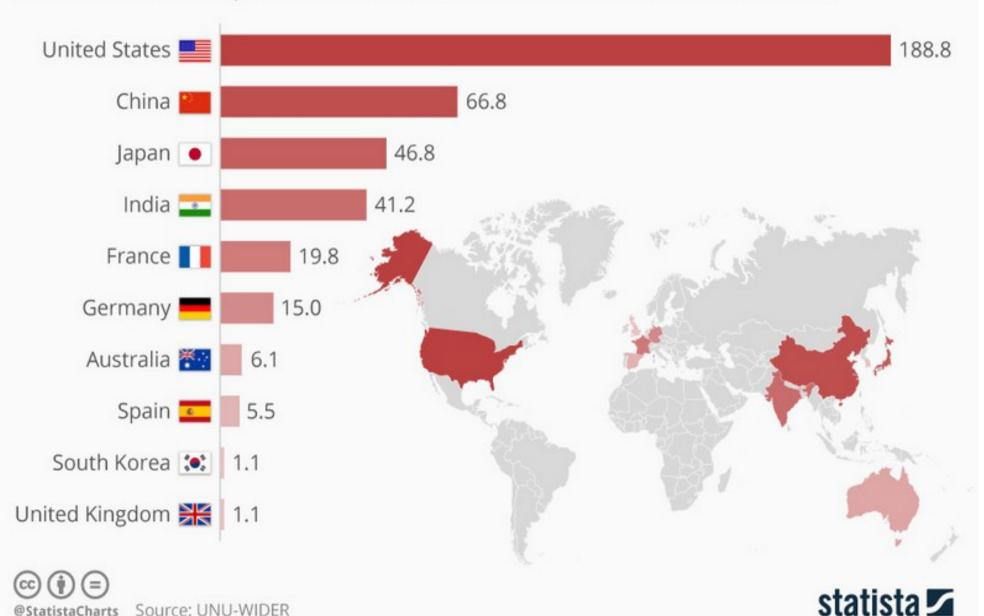
Tax Evasion (fraude fiscale) is illegal, mostly using tax havens.

Here are the potential penalties in France.

The Global Cost Of Tax Avoidance

Source: UNU-WIDER

Estimated annual corporate tax losses in selected countries (billion U.S. dollars)




Tax Evasion Costs EU Countries Billions

Estimated level of evaded taxes in EU countries (in billion euros)



Losses of Corporation Tax



Tax Havens

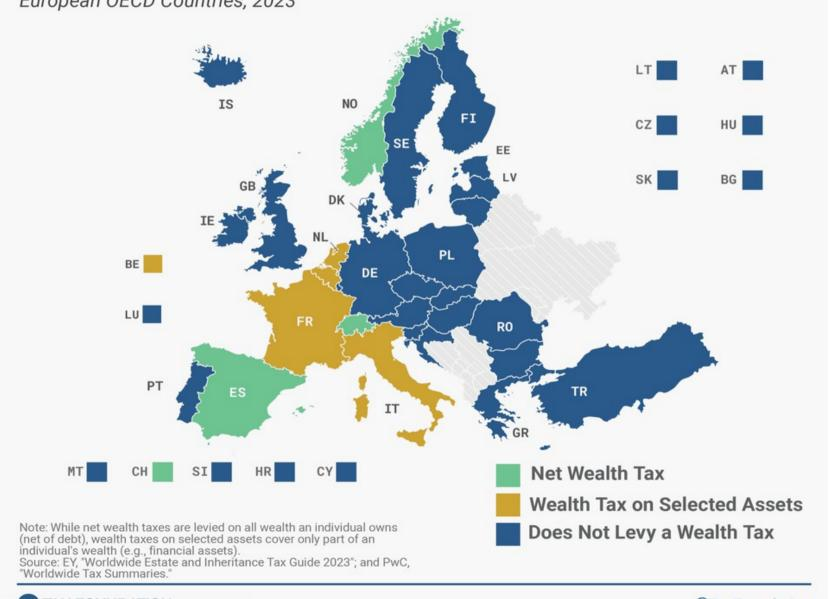
Top 9 European Tax Havens

In 2017, the European Union drew up what was then a rather extensive blacklist of "non-cooperative countries and territories" of 19 states that it considered to be tax havens. However, this list never entered into force. After numerous objections and deletions, this list was whittled down to include only five countries by the end of 2018. In February 2019, the European Commission adopted a new list that was now comprised of 23 countries, which was again cut in half in February 2020. New lists are drawn up year after year, which now only include a few entries. The latest list from 2023 includes 15 countries. Often criticized here are the reasons for leaving a country off the list. For example, Turkey was repeatedly granted a deferral for "political reasons." The fact that the Cayman Islands were never on the list seems even stranger. Before Brexit, they were considered an EU territory and therefore could not be listed by definition.

Wealth Tax

Wealth Taxes in Europe

Net Wealth Taxes and Wealth Taxes on Selected Assets in EU Member States and European OECD Countries, 2023



Wealth Tax in France

Fraction of taxable net worth of wealth	Applicable rate
Not more than 800 000 €	0 %
Higher than 800 000 € and less than or equal to 1 300 000 €	0.50 %
Higher than 1 300 000 € and less than or equal to 2 570 000 €	0.70 %
Higher than 2 570 000 € and less than or equal to 5 000 000 €	1 %
Higher than 5 000 000 € and less than or equal to 10 000 000 €	1.25 %
Higher than 10 000 000 € ©Notaries of France	1.50 %

What deductions and exemptions are there from French Property Wealth Tax: Source

The main deductions and exemptions include

• Principal residency discount

The market value of your principal residence property is discounted by 30% to calculate your net real estate assets.

Professional and agricultural exemptions

Some properties can also be excluded from the tax base if they are used for professional or agricultural activities.

Charitable donations

If you donate to specific charities, your IFI can be reduced by 75% of the value of your gift (up to €50,000).

A contributions cap

There is also a cap: the portion of tax paid exceeding 75% of your global revenues in a given tax year can be offset from your next year *IFI*.

Works of Art are not included in Wealth Evaluation. For details, look here

Inheritance Tax

For the full list, go to EuroNews

Estate, inheritance and gift taxes (2022)

Flag	Country	Estate / Inheritance / Gift Tax	Tax Rate
	Austria	No	=
ш	Belgium	Yes	3-80% (depends on region)
	Bulgaria	Yes	0.4-6.6%
	Croatia	Yes	4%
€	Cyprus	No	-
	Czechia	Yes	Income tax applies (inheritances are fully tax-exempt, but gifts may be taxed)
==	Denmark	Yes	0-52%
-	Estonia	No	
+	Finland	Yes	7-33%
ш	France	Yes	5-60%

Inheritance Tax in France

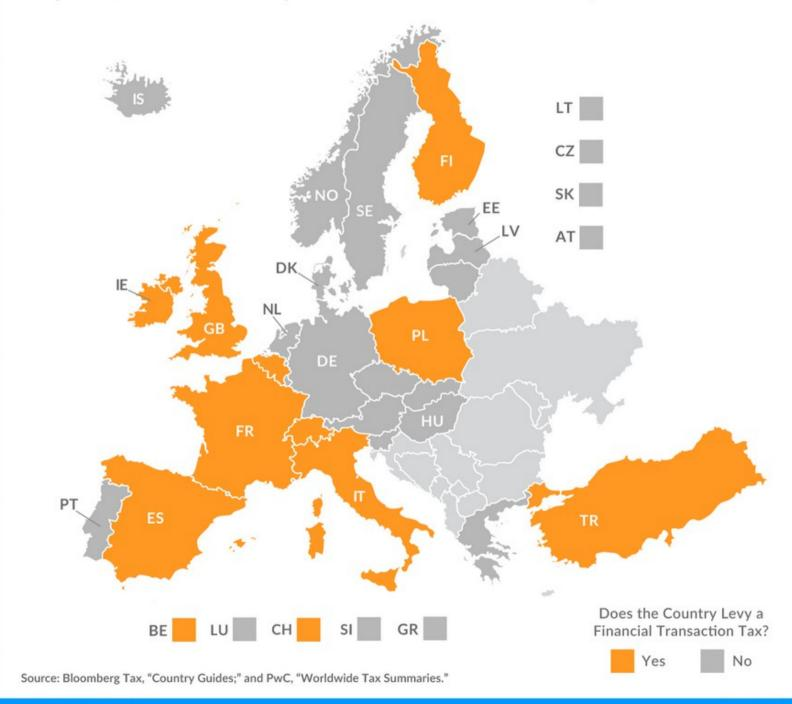
Tarifs des droits de succession en ligne directe				
Part taxable après abattement	Barème d'imposition			
Jusqu'à 8 072 €	5 %			
De 8 073 € à 12 109 €	10 %			
De 12 110 € à 15 932 €	15 %			
De 15 933 € à 552 324 €	20 %			
De 552 325 € à 902 838 €	30 %			
De 902 839 € à 1 805 677 €	40 %			
Plus de 1 805 677 €	45 %			

Six ways to reduce your French inheritance tax. The Connexion Avoid Inheritance and Gift Taxes in France. AC Legal

Financial Transaction Taxes in Europe

European OECD Countries that Levy a Tax on Certain Financial Transactions, 2021

FTT in Europe



TAX FOUNDATION @TaxFoundation

Financial Transfer Tax in France

The FTT refers to three different taxes: a tax on the acquisition of eligible French listed stocks (FTT-Stocks), a tax on high frequency trading (FTT-HFT) and a tax on "naked" CDS on EU sovereign debts (FTT-CDS). (Société Générale) *The rate is 0.3%*

The FTT was originally called the Tobin Tax. Rates vary around the world and what is taxed varies as well.

It could tax the billions of dollars and Euros involved in speculation.

Watch this:-)

Value Added Tax

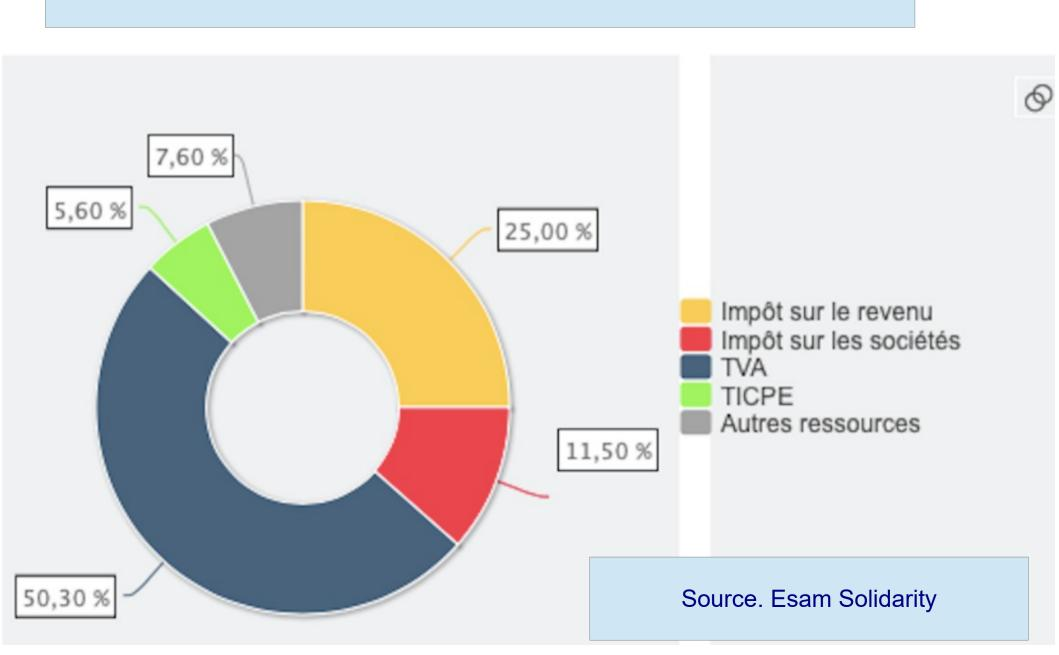
VAT Rates in Europe





VAT = over 50% of French Tax Revenue





Exit Tax

- What is France's 'exit tax,' who pays it and on what?
- This tax is applied in certain circumstances to people who have been resident in France for at least six of the last 10 years and are now moving elsewhere. For more details (in French), go to LaPlace.
- The Exit Tax was cancelled by Macron in 2018 as part of his fiscal reforms. The cost was estimated at 12bn€ (Based on the books 'Le Président des Ultra-Riches' (Michel Pinçon and Monique Pinçon-Charlot)
- The new 2025 budget has reintroduced the Exit Budget in its previous form. For more details (in French) go to Optia Finance

Money to burn: Europe's most expensive cigarettes

Price of a premium pack of 20 cigarettes in selected European countries in 2017







Tobacco Duty



Tobacco Products

- Smoking
 - Cigarette
 - Cigar
 - o Pipe
 - Hookah
- Smokeless (spit)
 - Snuff
 - Chew
 - o Snus
 - Dissolvable

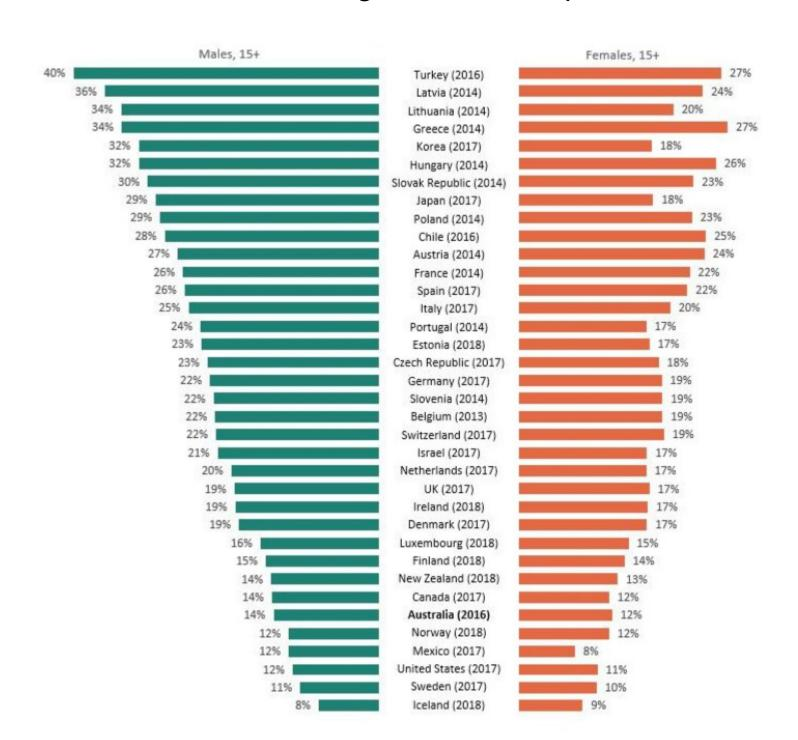








Smoking rates in Europe



Smoking in France

Statistics on smoking in France

How many people die from smoking in France each year?

54,940

What is the economic cost of smoking and tobacco use in France each year?

38,983,909,677

euros

Deaths Caused by Tobacco in France

% deaths attributable to tobacco use in 2021

Men 12.7%

Women 4.4%

8.5% of all deaths in France are caused by tobacco use.

2020. Revenue from taxation (tobacco duty plus VAT) = 15.3bn€

2020. Social cost of smoking (health care etc.) = 39bn€

See Movendi for detailed information

EU beer duty

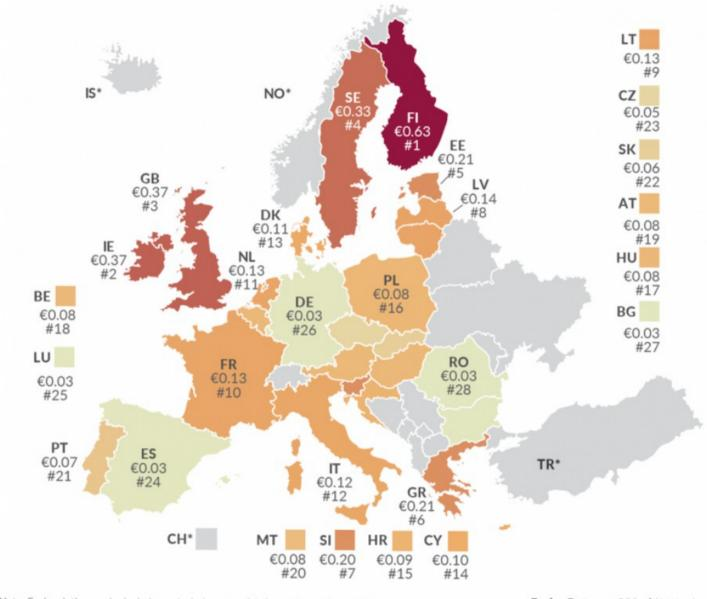
France 0€13

UK 0€37

Finland 0€63

Beer Taxes in Europe

Excise Duty per 330ml (11.2oz) Beer Bottle at 5% abv in European Union (EU) Member States and the United Kingdom, as of July 2022



Note: Excise duties can be levied per alcohol content (abv), per degree Plato (°P), or as a fixed amount for defined abv/°P brackets. To make these excise duties comparable, degrees Plato were converted into alcohol content (1°P generates approximately 0.4 abv). *lceland, Norway, Switzerland, and Turkey are not part of the European Union (EU). Source: European Commission, "Taxes in Europe Database;" and Gov.uk, "Tax on shopping and services."

Excise Duty per 330ml (11.2oz)
Beer Bottle at 5% abv

Lower Higher

TAX FOLINDATION @ToxFounder

Wine Taxes in Europe

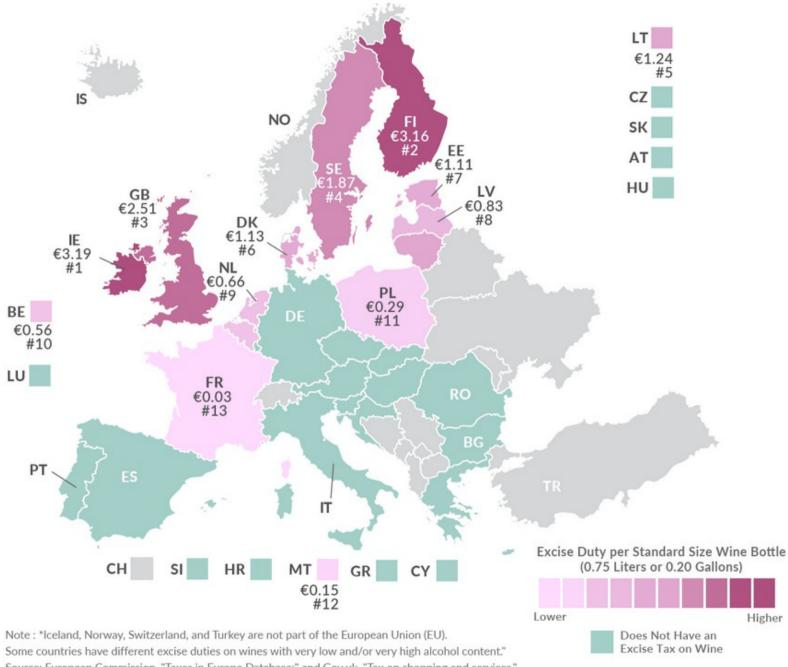
Excise Duty per Standard Size Wine Bottle (0.75 Liters or 0.20 Gallons) in EU Member States and the United Kingdom, as of July 2021



France 0€03

UK 2€51

Finland 3€16



Source: European Commission, "Taxes in Europe Database;" and Gov.uk, "Tax on shopping and services."

TAX FOUNDATION @TaxFoundation

Distilled Spirits Taxes in Europe

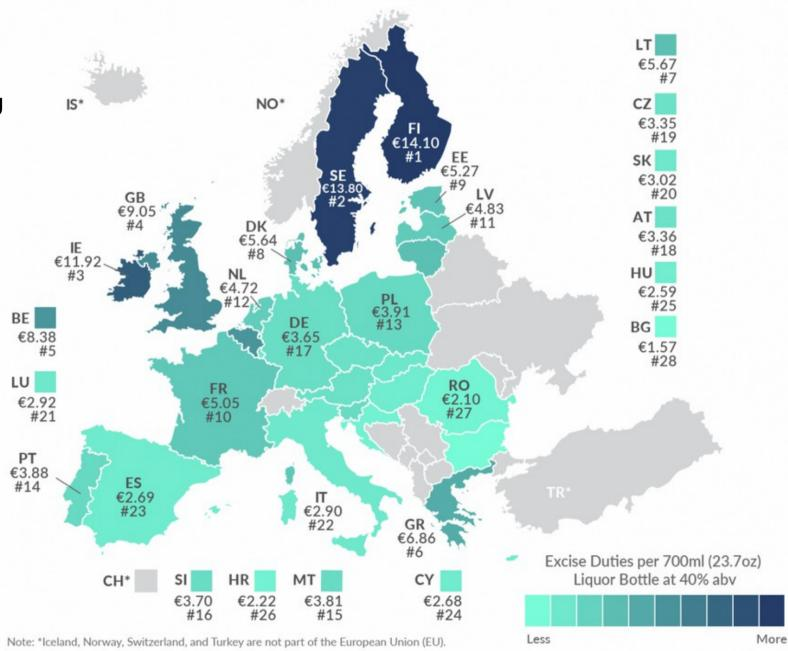
Excise Duties per 700ml (23.7oz) Liquor Bottle at 40% abv in EU Member States and the United Kingdom, as of July 2021

Spirits duty in the EU

France 5€05

UK 9€05

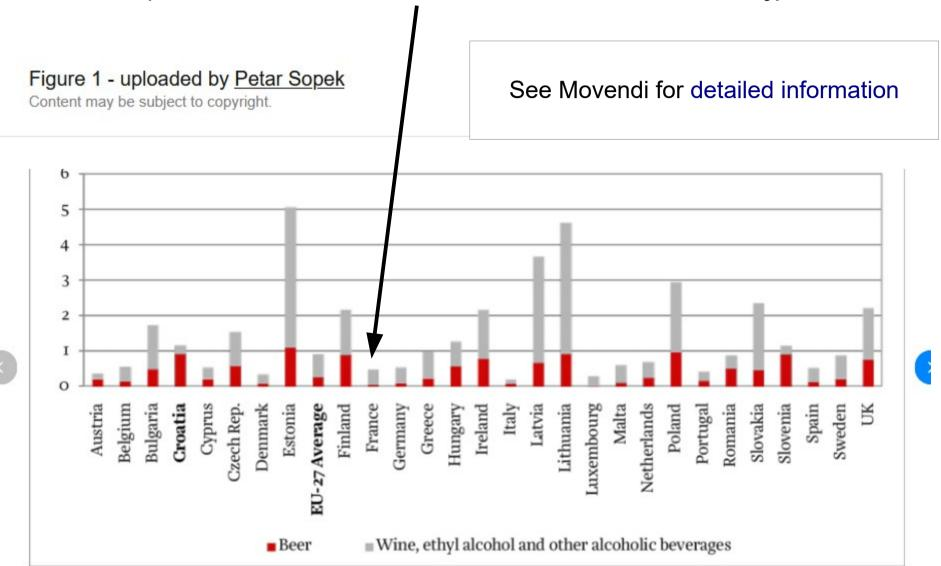
Finland 14€10



Source: European Commission, "Taxes in Europe Database."

@TaxFoundation TAX FOUNDATION

French fiscal revenue from alcohol duty = 0.5% total revenue Revenue = 4bn€. Social cost = 102bn€ (This doesn't include revenue from the alcohol industry)



Share of revenues from excise duties on alcohol and alcoholic beverages in total tax revenues (exclusive of social contributions) in 2011, in percentages

Petrol Duty and Prices in pence (100th of a £)

	Country	Duty	Cost of fuel & margin	VAT	Pump price
1	Austria =	40p	69p	22p	131p
2	Belgium 📙	50p	60p	23p	134p
3	Bulgaria 🚃	30p	59p	18p	107p
4	Croatia 🍱	38p	67p	26p	132p
5	Cyprus 🤝	36p	64p	19p	119p
6	Czech Republic	43p	57p	21p	121p
7	Denmark -	59p	76p	34p	170p
8	Estonia 💳	47p	67p	23p	136p
9	Finland 🛨	60p	61p	29p	150p
10	France	58p	68p	25p	150p
11	Germany =	55p	72p	24p	150p
12	Greece 🝱	58p	65p	30p	153p
13	Hungary =	33p	70p	28p	130p
14	Ireland	56p	67p	28p	151p
15	Italy 🛮 🖠	61p	64p	27р	152р

Transport emissions

as share of the EU*'s total greenhouse gas emissions (2019)**



^{*}Excluding the United Kingdom



^{**}Excluding land use, land-use change and forestry

^{***}Energy, industry, residential, commercial, institutional, agriculture, forestry, fisheries and other

Gas tax

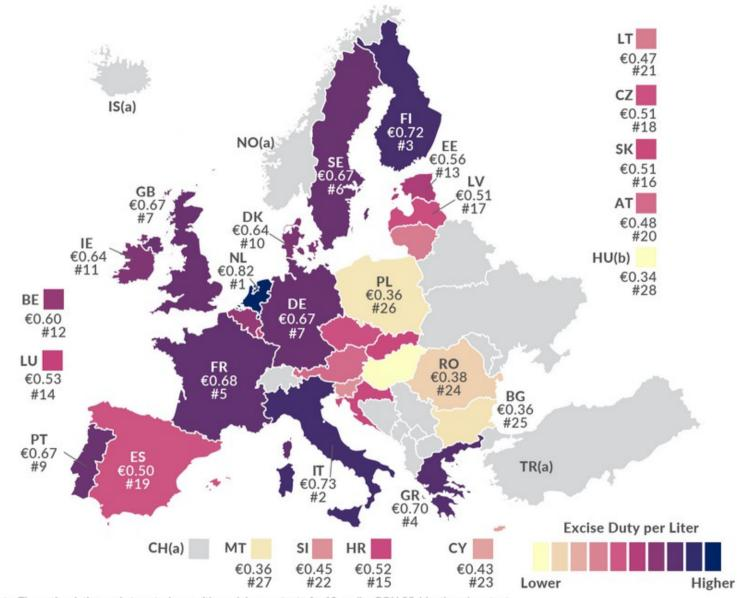
France 0€68

UK 0€67

Finland 0€72

Gas Taxes in Europe

Excise Duty per Liter (0.26 Gallons) of Unleaded Petroleum in European Union (EU) Member States and the United Kingdom, as of July 2022



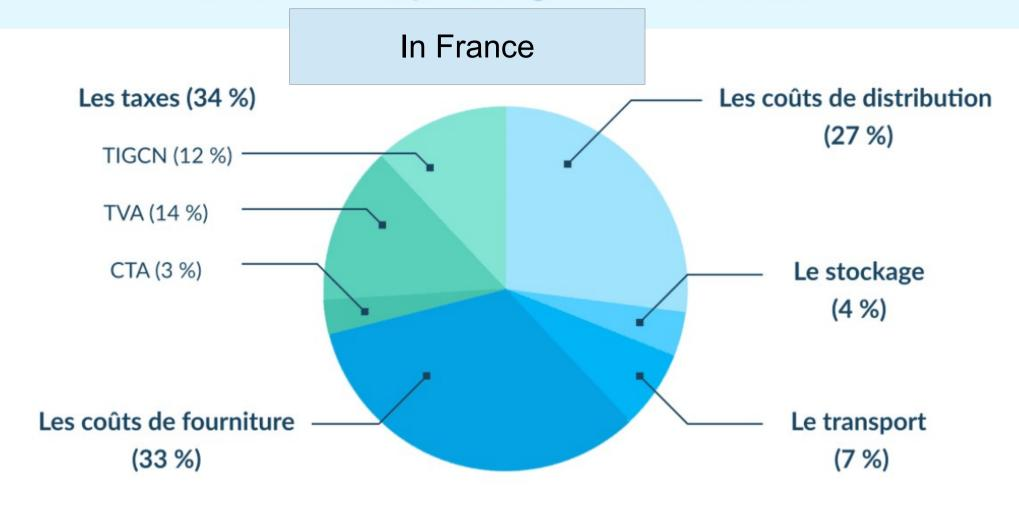
Note: The excise duties apply to petroleum with a sulphur content of < 10 mg/kg, RON 95, bioethanol content, and, if applicable, include carbon taxes and surcharges.

- (a) These countries are not part of the European Union (EU).
- (b) Hungary's excise duty increases to EUR 0.36 if the world market price of crude oil is at or below 50 USD/barrel.
- (c) The listed excise duties were taken from the rates applied to environmental class 1 gas and diesel.

Source: European Commission, "Taxes in Europe Database."

TAX FOUNDATION @TaxFoundation

Comment les prix du gaz sont-ils fixés?



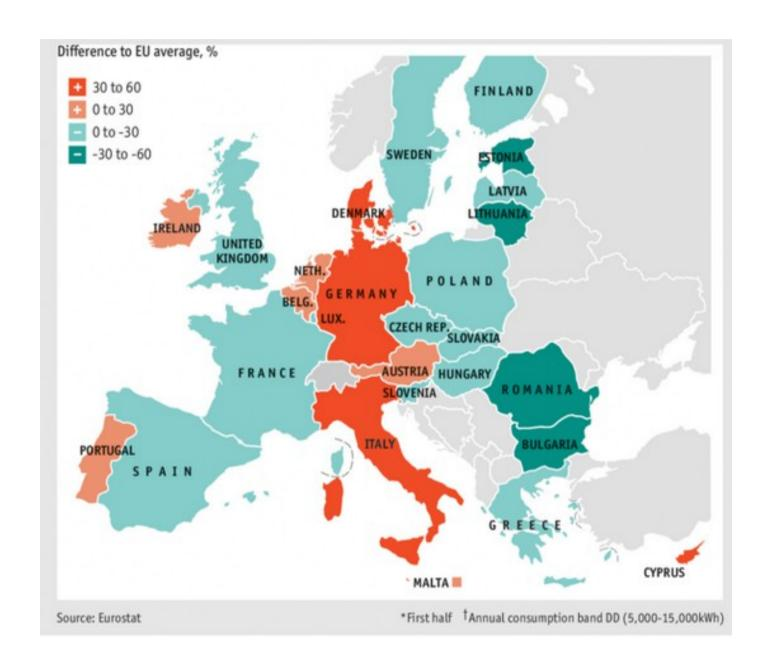
TIGCN : Taxe Intérieures sur la Consommation de Gaz Naturel CTA : Contribution Tarifaire d'Acheminement

TVA: Taxe sur la Valeur Ajoutée

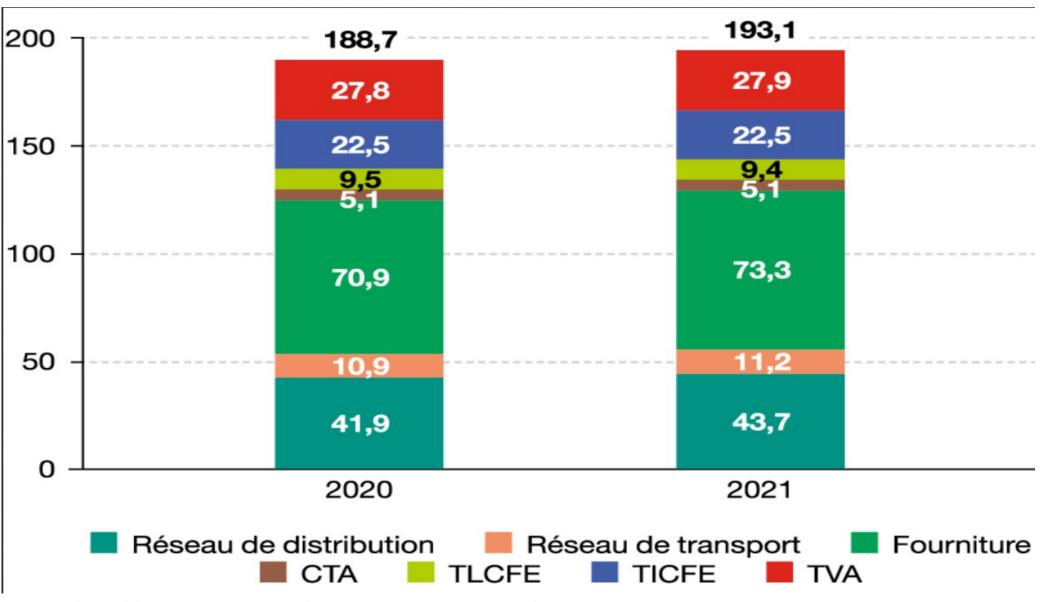
Source: Commission de régulation de l'énergie, Septembre 2021



Electricity prices in Europe

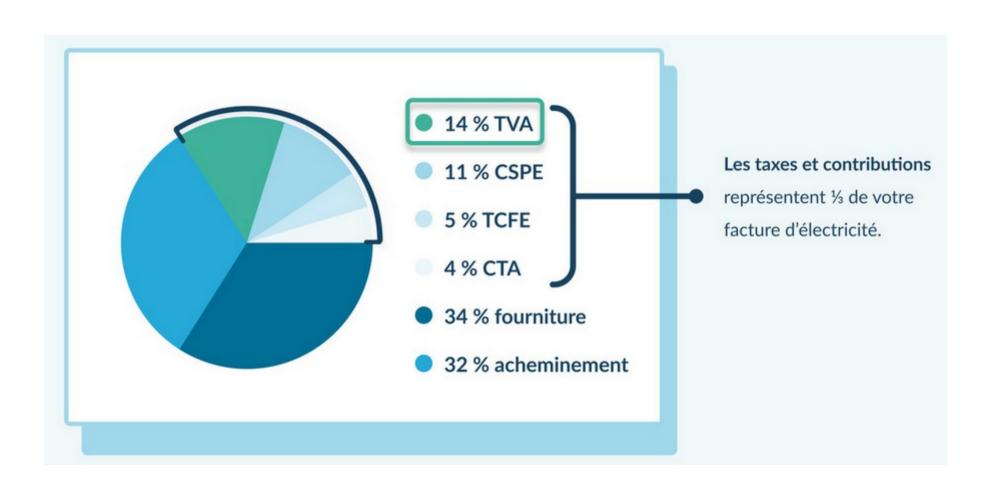


Electricity Taxes in France



CTA (Contribution Tarifaire d'Acheminement)
TLCFE (Taxe Locale sur la Consommation Finale d'Elécrticité. Tariffs here)
TICFE (Taxe Intérieure sur la Consommation Finale d'Eléctricité)
TVA (Taxe de Valeur Ajouté)

Electricity taxes are about 33% of the final price in France



Fiscal Policy Glossary

- Progressive Taxes and Regressive Taxes
- Direct Taxes and Indirect Taxes
- Taxes and Duties
- Tax Drift
- Tax Burden
- Tax Avoidance and Tax Evasion
- Budget Deficit and National Debt
- Bonds and 10 Year Bond Spread
- Rating Agencies and Debt Servicing
- Expansionary and Contractionary Fiscal Policy
- Income Tax, Corporation Tax, Wealth Tax, Inheritance Tax, Financial Transfer Tax, Exit Tax, Value-Added Tax
- Alcohol Duty, Tobacco Duty, Fuel Duty, Electicity Tax, Gas Tax